]	Drawing No.	Rev.	Page
	LR-B-B960-W18	В	1 / 5
SPECIFICATIONS			

1.General Specifications

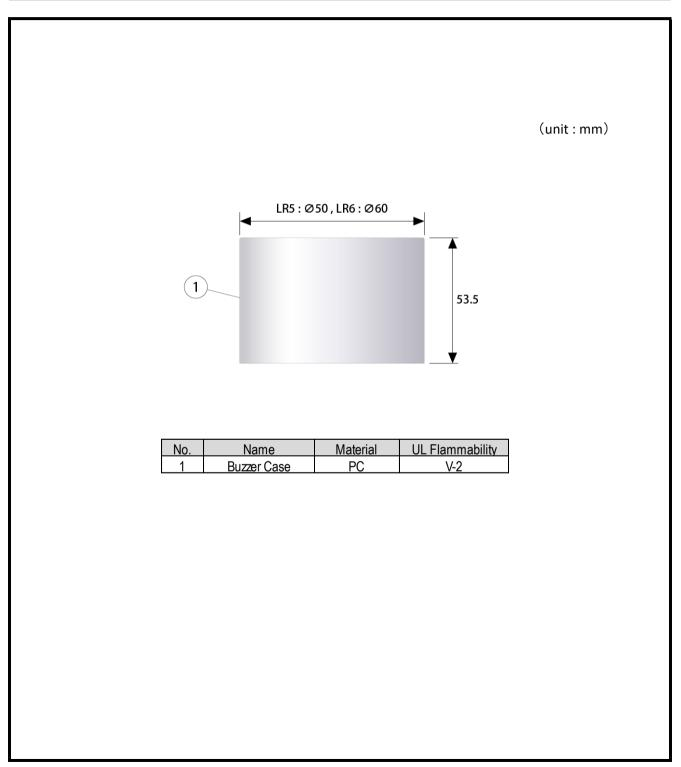
Мос	del		LR□-BW+B0960					
Operating	y Volta	ge	24V DC					
Operating Ambie		-	-20°C ~ +50°C					
Operating Amb	pient H	lumidity		Less tha	n 90% l	RH (No Condensatio	n)	
Mass		LR5		0.05kg				
(Tolerance±10%	6)	LR6			().06kg		
				Buzzer Input 1	E	Buzzer Input 2	Buzzer Input 1+2	
			No.1	Rapid intermittent beep 1	Rapid	intermittent beep 2	Rapid intermittent beep 1	
			INU. I	3378Hz		3378Hz	3378Hz	
Buzzor	Buzzer Sound		No.2	Continuous beep sound	Rapid	intermittent beep 1	Rapid Hi-Lo	
		INO.Z	3378Hz		3378Hz	2016Hz&3012Hz		
/ Typical Fi	/Typical Frequency		No.3	Rapid Hi-Lo	Rapid	intermittent beep 1	Sweep sound	
		110.5	2016Hz&3012Hz		3378Hz	1000Hz-4032Hz		
			No.4	Sweep sound	Rapid intermittent beep 1		Rapid intermittent beep 2	
			NU.4	1000Hz-4032Hz	3378Hz		3378Hz	
Setting			Depending on DIP Switch Settings					
	0	belling		Refer t	o "5.Bu	uzzer Pattern Set-up"		
		LR5		Typ.85dB (※Typ.80dB)	Sound Reduction Approx10dB			
Sound Pressu	ure	LINU	Тур.обав (ЖТур.обав)		Depending on DIP Switch Settings			
Level		LR6		Typ.88dB		Refer to "4.Buzzer Pattern Set-up"		
LRO		Тур.ооив			When LR5-01 (12VDC Type) is attached.			
	Environm	nental Condition	Buzzer sound No.4 was measured from the total circumfrence of the buzzer Unit at				e of the buzzer Unit at 1m	
Outer Din	nensio	ns	Refer to the 3.Outer Dimension					
Remarks			There are no contents of controlled substances exceeding the threshold					
Remo	ans		for the RoHS Directive.					

2.Model

2.1.1	Model Number Confi	iguration					
		Model	Size	Buzzer Unit	Body Color		Custom Order Number
	Buzzer Unit	LR	$\hat{\nabla}$	В	W	+	B0960
		Size 5 φ5 6 φ6				ody C	

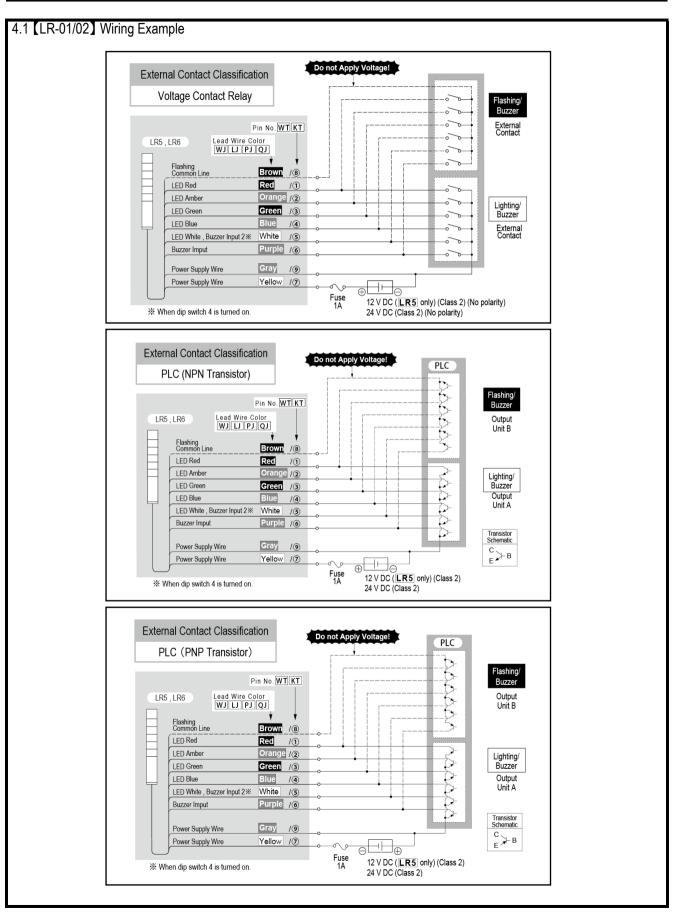
			Drawing No.	Rev.	Page
			LR-B-B960-W18	В	2 / 5
2.1.2 Model Numbe	r Example				
	Buzzer Unit	LR5-BW+B0960 ● <i>φ</i> 50 ● Buzzer U	Jnit ●Off-white		

3.Outer Dimensions




Drawing No.	Rev.	Page
LR-B-B960-W18	В	3 / 5

4. Wiring Diagram



PATLITE Corporation

Drawing No.	Rev.	Page
LR-B-B960-W18	В	4 / 5



Drawing No.	Rev.	Page
LR-B-B960-W18	в	5 / 5

5.Buzzer Pattern Set-up

